SKKD 42F, SKMD 42F, SKND 42F



SEMIPACK® 1

Fast Diode Modules

SKKD 42F SKMD 42F SKND 42F

Features

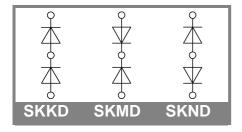
- Heat transfer through ceramic isolated metal baseplate
- Hard soldered joints for high reliability
- SKKD half bridge connection; SKMD common cathode; SKND common anode
- UL recognized, file no. E 63 532

Typical Applications

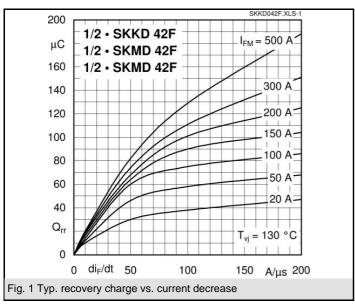
- · Self-commutated inverters
- DC choppers
- · AC motor speed control
- Inductive heating
- Uninterruptible power supplies
- Electronic welders
- General power switching applications

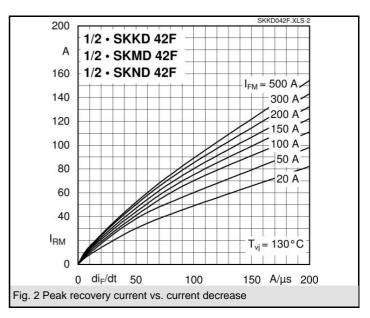
V_{RSM}	V_{RRM}	I _{FRMS} = 120 A (maximum value for continuous operation)		
V	V	I_{FAV} = 42 A (sin. 180; 50 Hz; T_c = 85 °C)		
1000	1000	SKKD 42F10	SKMD 42F10	
1200	1200	SKKD 42F12	SKMD 42F12	SKND 42F12
1400	1400	SKKD 42F14	SKMD 42F14	SKND 42F14
1500	1500	SKKD 42F15	SKMD 42F15	SKKD 42F15

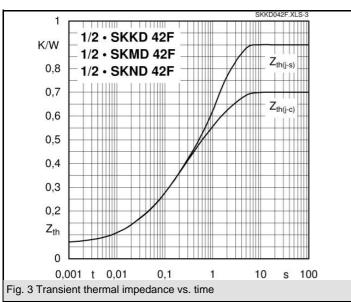
Symbol	Conditions	Values	Units
I _{FAV}	sin. 180; T _c = 85 (100) °C	42 (31)	А
I _{FSM}	T _{vi} = 25 °C; 10 ms	1200	Α
	T _{vi} = 130 °C; 10 ms	1100	Α
i²t	T _{vj} = 25 °C; 8,3 10 ms	7200	A²s
	T _{vj} = 130 °C; 8,3 10 ms	6000	A²s
V _F	T _{vi} = 25 °C; I _F = 150 A	max. 1,85	V
V _(TO)	T _{vi} = 130 °C	1	V
r _T	T _{vi} = 130 °C	5	mΩ
I_{RD}	$T_{vj} = 25 \text{ °C}; V_{RD} = V_{RRM}$	max. 0,4	mA
I_{RD}	T_{vj} = 130 °C; V_{RD} = V_{RRM}	max. 30	mA
Q _{rr}	T _{vi} = 130 °C, I _F = 50 A,	75	μC
I _{RM}	-di/dt = 50 A/µs, V _R = 30 V	70	Α
t _{rr}		2140	ns
E _{rr}		1,12	mJ
R _{th(j-c)}	per diode / per module	0,7 / 0,35	K/W
R _{th(c-s)}	per diode / per module	0,2 / 0,1	K/W
T _{vj}		- 40 + 130	°C
T _{stg}		- 40 + 125	°C
V _{isol}	a. c. 50 Hz; r.m.s.; 1 s / 1 min.	3600 / 3000	V~
M _s	to heatsink	5 ± 15 %	Nm
Mt	to terminals	3 ± 15 %	Nm
a		5 * 9,81	m/s²
m	approx.	120	g
Case	SKKD	A 10	
	SKMD	A 33	
	SKND	A 37	

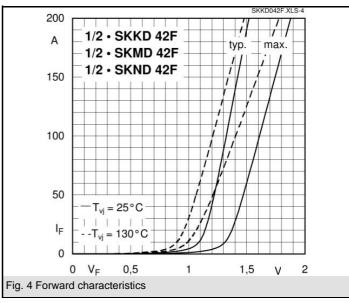


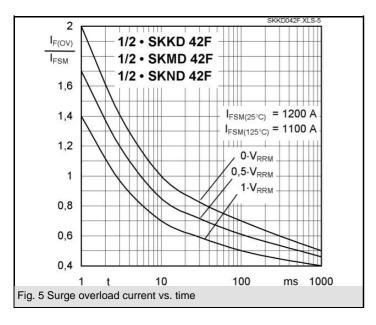
SKKD 42F, SKMD 42F, SKND 42F



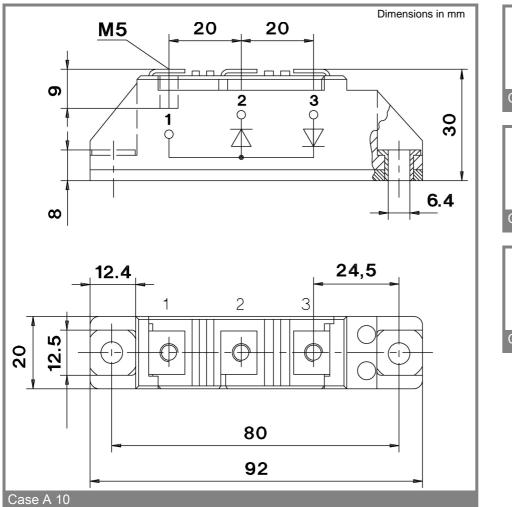


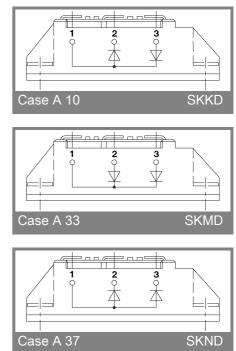






SKKD 42F, SKMD 42F, SKND 42F





This technical information specifies semiconductor devices but promises no characteristics. No warranty or guarantee expressed or implied is made regarding delivery, performance or suitability.

3 22-03-2004 NOS © by SEMIKRON