Compact Vortex Flowmeter

for Low Viscosity Liquids



measuring

monitoring

analyzing

DVZ







- Measuring Ranges:0.13...1.2 GPM to 2.7...26 GPM
- Accuracy: ± 2.5 % of Full Scale
- Vortex Shedding Technology with No Moving Parts
- PPS Body with Nickel Plated Brass or 316 SS Fittings
- Outputs: Analog, Frequency, Switching, Electronics with Digital Displays, Batching and Totalizing Electronics
- Economically Priced



KOBOLD companies worldwide:

ARGENTINA, AUSTRALIA, AUSTRIA, BELGIUM, BULGARIA, CANADA, CHILE, CHINA, COLOMBIA, CZECH REPUBLIC, EGYPT, FRANCE, GERMANY, HUNGARY, INDIA, INDONESIA, ITALY, MALAYSIA, MEXICO, NETHERLANDS, PERU, POLAND, REPUBLIC OF KOREA, ROMANIA, SINGAPORE, SPAIN, SWITZERLAND, TAIWAN, THAILAND, TUNISIA, TURKEY, UNITED KINGDOM, USA, VIETNAM

KOBOLD Instruments, Inc. 1801 Parkway View Drive Pittsburgh, PA 15205

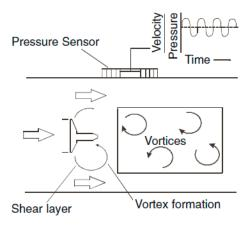
Main Office: 1.800.998.1020

1.412.788.4890 info@koboldusa.com www.koboldusa.com



Description

The KOBOLD DVZ series vortex flowmeters are the perfect solution for applications where reliability and low cost are desired. The DVZ senses the flow rate of low viscosity liquids using the vortex shedding principle. A small obstruction called a bluff body is placed in the flow path. As liquid flows across the bluff body, small low-pressure areas called vortices are created just behind the bluff body. The position of the vortices alternate to either side of the bluff body in a uniform pattern. The frequency of the vortex shift is directly proportional to flow rate. This shift in the vortices is detected by a very sensitive pressure sensor and processed as a flow rate signal.



The vortex flowmeter has no moving parts and is very reliable. The DVZ series is available with a PPS body and a choice of either nickel-plated brass or 316 stainless steel fittings. The bluff body is available in either PPS or ceramic, which has excellent long term wear characteristics. The available outputs are frequency, 4-20 mA, adjustable relay, and compact electronics with digital flowrate display, 4-20 mA output and adjustable transistor switch options. The DVZ series is rounded off by an optionally available batching or totalizing electronic.

Areas of Application

- Monitoring the Flow of Low Viscosity Liquids
- Measuring Aggressive, High-purity, or Salty Solutions
- Not Suitable for Abrasive Media or Media Containing a Large Amount of Fibers

Specifications

Available Ranges: 0.13...1.2 to 2.7...26

GPM Water

Accuracy: ± 2.5% of Full Scale

Repeatability: ± 1% of Full Scale

Response time: ~1 Sec. (at flow changes>10%)
Straight Pipe Requirement: 10x Diameter Upstream

and 2x Downstream

Media Temp. Range: 32...176°F
Ambient Temp. Range: 14...140°F



Maximum Media Viscosity*

Measuring	Measuring Range Start Point					Max.	
Range Code	1 cSt	1.5 cSt	2 cSt	4 cSt	7 cSt	Viscosity	
04 /U1	0.5	1.5	3.0	-	-	2 cSt	
07 /U2	0.8	1.5	3.0	-	-	2 cSt	
10 /U3	1.3	1.3	3.5	-	-	2 cSt	
16 /U4	2.0	2.0	3.5	-	-	4 cSt	
22 /U5	3.2	3.2	3.2	6.0	-	4 cSt	
32 /U6	4.0	4.0	4.0	3.2	12.5	7 cSt	
40 /U7	4.0	4.0	4.0	8.0	15.0	7 cSt	
50 /U8	5.0	5.0	5.0	9.0	16.5	7 cSt	
63 /U9	6.3	6.3	6.3	10.0	18.5	7 cSt	
80 /UA	8.0	8.0	8.0	11.0	20.5	7 cSt	
99 /UB	10.0	10.0	10.0	11.5	23.0	7 cSt	

*When using viscous media, the decreased Reynolds number causes a displacement of the measuring range start point to a higher value. The measuring range end point values remain unchanged.

Maximum Pressure

DVZ-1.. & DVZ-2..: 145 PSIG Fixed Fittings
DVZ-1.. & DVZ-2..: 290 PSIG Rotatable Fittings

DVZ-3.. & DVZ-4..: 290 PSIG

Max. Pressure Drop: 3.6 PSI at 100% Rated Flow

Wetted Parts

Sensor Housing:PPSSensing Diaphragm:PVDF

Bluff Body:

Seals:

NBR, EPDM, or FKM

Nickel-plated Brass or

316 Stainless Steel



Electrical Specifications

DVZ-..S300, S30D **Power Supply:** $24 V_{DC} \pm 20\%$

Switching Output

DVZ-..S300: Relay SPDT, Max.1A, 30 V_{DC} DVZ-..S30D: PNP 24 V_{DC} , N/C, N/O Micro-DC, 4-pin or 5-pin Male **Electrical Connection:**

Electrical Protection:

DVZ-..F300, F390

Power Supply: $24 V_{DC} \pm 20\%$ PNP Open Collector, Output:

200 mA Max.

Frequency at F.S.

DVZ-..F300: 500 Hz

DVZ-..F390: 50...1000 Hz (User Specified)

Electrical Connection: Micro-DC, 4-pin Male

Electrical Protection: IP 65

DVZ-..L343, L443

Power Supply: $24 V_{DC} \pm 20\%$ 4-20 mA, 3-wire Output:

500 Ω Max. Load:

Electrical Connection

L343: Micro-DC, 4-pin Male L443: **DIN 43650 Plug**

Electrical Protection: IP 65

DVZ-..L443 with Optional AUF-3000

Power Supply: $24 V_{DC} \pm 20\%$ 4-20 mA, 3-wire Output:

Max. Load: 250 Ω with AUF-3000

Electrical Connection: DIN 43650 Plug

Electrical Protection: IP 65

DVZ-..C30R, C30M

Power Supply: $24 V_{DC} \pm 20\%$

Output

C30M: NPN Open Collector Switch (2x) PNP Open Collector Switch (2x) C30R:

Switch Ratings: 300 mA Max.

Programming: Switch Setpoint, Reset Point,

Switching Logic, Dampening, Lock Out Code - via 2-button Keypad

Approx. 100 mA Power Consumption: Electronic Connection: Micro-DC, 5-pin, Male

Electronic Protection: IP 65

DVZ-..C34P, C34N

Power Supply: 24 VDC ± 20%

Output

C34N: 4-20mA, 3-wire/NPN Open Collector C30P: 4-20mA, 3-wire/PNP Open Collector

Switch Rating: 300 mA Max.

Programming: Switch Setpoint, Reset Point,

> Switching Logic, 4-20 mA Span and Zero, Dampening and Lockout Code

via 2 Button Kevpad

Electronic Connection: Micro-DC, 5-pin, Male

IP 65 Electronic Protection:

DVZ-..E14R, E34R

Display: LCD, 2 x 8 Digits, Illuminated

Total, Part and Flow Quantities,

Unit Selectable

Totalizer Display: 8-Diait

Analog Output: 4-20 mA Adjustable

Load: Max. 500 Ω

Switching Output: Relay (2x), Max. 30 V. 2 A

Settings: Via 4 Buttons

Functions: Reset, MIN/MAX Memory,

> Flow Monitor, Monitoring for Part and Total Quantity, & Language

24 V_{DC} ±20 %, 3-wire Power Supply: Approx. 150 mA **Power Consumption:**

Electrical Connection

E14R: 1 meter Integrated Cable E34R: Micro-DC, 8-pin & 5-pin, Male

DVZ-..G14R, G34R

Display: LCD, 2 x 8 Digits, Illuminated,

Batching, Total, and Flow Quantity,

Unit Selectable

Totalizer Display: 8-Digit Batcher: 5-Digit

Analog Output: 4-20 mA Adjustable

0-10 VDC (Upon Request)

Load: Max. 500 Ω

Relay (2x), Max. 30 V, 2 A Switching Output:

Settings: Via 4 Buttons

Functions: Batching (Relay S2), Start, Stop,

> Reset, Fine Batching, Correction Amount, Flow Switch, Total Quantity, & Language

Power Supply: 24 V_{DC} ±20 %, 3-wire Approx. 150 mA **Power Consumption:**

Electrical Connection

G14R: 1 meter Integrated Cable G34R: Micro-DC, 8-pin & 5-pin, Male



Order Details (Example: DVZ-34U6N5L343 with Accessory 807.037)

Housing/Bluff	F: (O	Elem De contra	Conne	ections	0.1.1	
Body	Fitting/Seals	Flow Ranges	Fixed	Rotatable	Output	
PPS/Ceramic DVZ-3 = PPS/PPS, Reinforced	1 = Brass/NBR2 = SS/NBR4 = Brass/ EPDM5 = SS/EPDM7 = Brass/FKM8 = SS/FKM	04 = 0.54.5 LPM07 = 0.86.5 LPM10 = 1.310 LPMU1 = 0.131.2 GPMU2 = 0.21.7 GPMU3 = 0.42.6 GPM 16 = 2.016 LPMU4 = 0.64.2 GPM 22 = 3.222 LPM32 = 4.032 LPMU5 = 0.95.8 GPMU6 = 1.18.5 GPM 40 = 440 LPM50 = 550 LPM80 = 880 LPM99 = 10100 LPMU7 = 1.110.5 GPMU8 = 1.313 GPMU9 = 1.716 GPMU9 = 2.121 GPMUB = 2.726 GPM	G2 = G 1/4G3 = G 3/8G4 = G 1/2N2 = 1/4" NPTN3 = 3/8" NPTN4 = 1/2" NPT G3 = G 3/8G4 = G 1/2G5 = G 3/4N3 = 3/8" NPTN4 = 1/2" NPTN5 = 3/4" NPTN6 = G 1N4 = 1/2" NPTN5 = 3/4" NPTN6 = 1" NPTN6 = G 1N6 = G 1N5 = 3/4" NPTN6 = I" NPT	B2 = G 1/4B3 = G 3/8B4 = G 1/2P2 = 1/4" NPTP3 = 3/8" NPTP4 = 1/2" NPT B3 = G 3/8B4 = G 1/2B5 = G 3/4P3 = 3/8" NPTP4 = 1/2" NPTP5 = 3/4" NPTP5 = G 3/4B6 = G 1P4 = 1/2" NPTP5 = 3/4" NPTP5 = 3/4" NPTP6 = 1" NPTP6 = 1" NPT	Switching OutputS300 = Relay, M12-plugS30D = PNP 24 V _{DC} , M12-plug Frequency OutputF300 = M12-plug, 500 HzF390 = M12-plug, 501000 Hz * Analog OutputL343 = M12-plug, 4-20 mAL443 = DIN-plug, 4-20 mAL443 = DIN-plug, 4-20 mAC30R = Open Coll., PNP (2x)C30M = Open Coll., PNP (2x)C34P = 4-20 mA, Open Coll., PNPC34N = 4-20 mA, Open Coll., NPN Totalizer ElectronicsE14R = LCD, 4-20 mA, Relay (2x), 1 m CableE34R = LCD, 4-20 mA, Relay (2x), 1 m CableG34R = LCD, 4-20 mA, Relay (2x), 1 m CableG34R = LCD, 4-20 mA, Relay (2x), 1 m CableG34R = LCD, 4-20 mA, Relay (2x), M12 (2x)	

Accessories: 807.037 = Mating 4-Pin Micro-DC Plug with 6 foot Cable for Output F300, F390, S30D & L343

807.007 = Mating 5-pin Micro-DC Plug with 6 foot Cable for Output C30M, C30R, C34N, C34P, S300, E34R, & G34R

807.087 = Mating 8-pin Micro-DC Plug with 6 foot Cable for Output E34R & G34R



DVZ-..S30x DVZ-..F3x0 DVZ-..L3x3



DVZ-..L443 with AUF-3000



DVZ-..C3xx

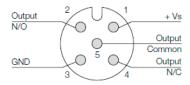
^{*}Please specify frequency out at max. flow when ordering

^{**}Reinforced design only available with fixed connections
***Please specify flow direction when ordering

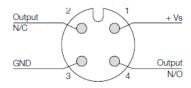


Electrical Connections

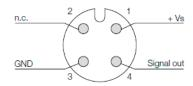
DVZ-..S300



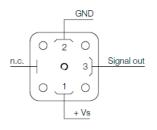
DVZ-..S30D



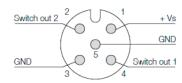
DVZ-..F300, F390, L343



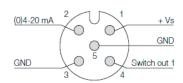
DVZ-..L443



DVZ-..C30R, C30M



DVZ-..C34P, C34N



DVZ-..E14R, G14R Wire Designations

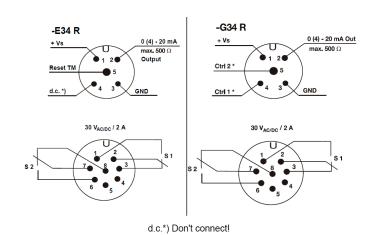
Wire Number	DVZE14R Totalizer	DVZG14R Batcher	
1	24 VDC	24 VDC	
2	GND	GND	
3	4-20 mA	4-20 mA	
4	n.c.	Control 1*	
5	GND	GND	
6	Reset Part Quantity	Control 2*	
7	Relay S1	Relay S1	
8	Open without Current	Open without Current	
9	Relay S2	Relay S2 Open without Current	
10	Open without Current		

*Control 1 <-> GND: Start-Batching

Control 2 <-> GND: Stop-Batching

Control 1 <-> Control 2 <-> GND: Reset-Batching

DVZ-..E34R, G34R Cable Connections



Approximate Weight

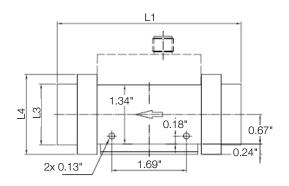
Model	Fixed Connections	Rotatable Connections	
	1.1 LBS	2.0 LBS	
DVZ34P, C34N,C30M,C30R DVZE14R, G14R, E34R, G34R	1.5 LBS	2.5 LBS	

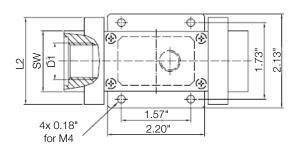


Dimensions

DVZ Flowmeters with Fixed Connections

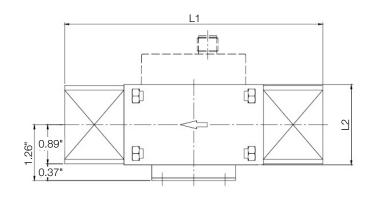
Flow Range up to 8.5 GPM

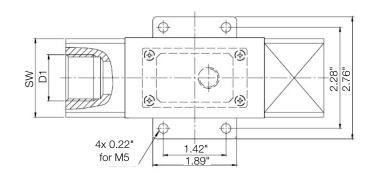




DVZ Flowmeters with Fixed Connections

Flow Range from 10.5 GPM





МВ	U1/U2/U3	U1/U2/ U3/U4	U1/U2/U3/U4/ U5/U6	U4/U5/U6	U5/U6	U7/U8/ U9/UA/ U9	U7/U8/ U9/UA/ U9
D1	1/4"	3/8"	1/2"	3/4"	1"	3/4"	1"
SW	1.38"	1.38"	1.38"	1.34"	-	1.77"	1.77"
L1	3.94"	3.94"	4.17"	4.72"	5.04"	5.83"	5.83"
L2	-	-	-	1.97"	1.97"	1.81"	1.81"
L3	1.38"	1.38"	1.38"	1.34"	-	-	-
L4	-	-	-	-	1.81"	-	-



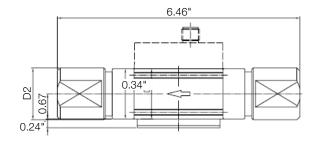
Dimensions

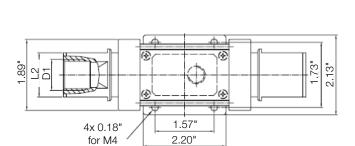
DVZ Flowmeters with Rotatable Connections

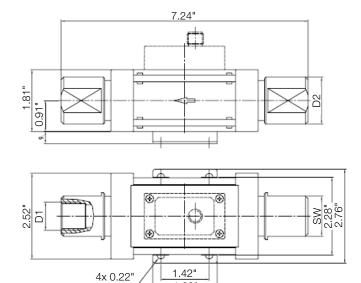
Flow Range up to 8.5 GPM

DVZ Flowmeters with Rotatable Connections

Flow Range from 10.5 GPM







1.89"

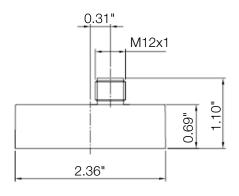
for M5

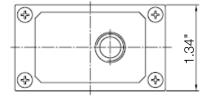
МВ	U1/U3/ U3	U1/U2/ U3/U4	U1/U2/U3/ U4/U5/U6	U4/U5/U6	U5/U6	U7/U8/U9/ UA/UB	U7/U8/U9/ UA/UB
D1	1/4"	3/8"	1/2"	3/4"	1"	3/4"	1"
D2	0.94"	1.10"	1.38"	1.57"	1.77"	1.57"	1.77"
SW	0.75"	0.94"	1.18"	1.41"	1.61"	1.41"	1.61"



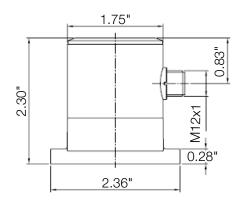
Dimensions: Electronics

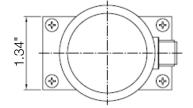
DVZ-..S30x, F3x0, L3x3



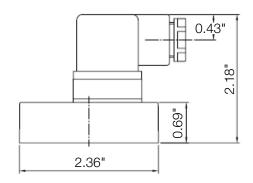


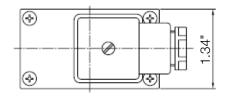
DVZ-..C3xx





DVZ-..L443





DVZ-..Ex4R, Gx4R

